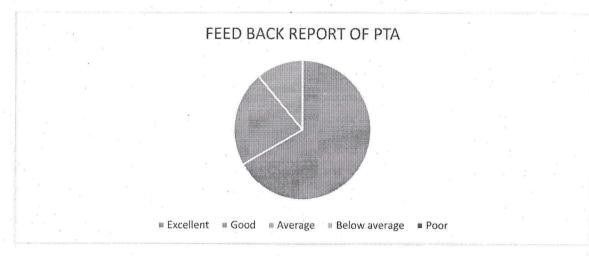
DEVAKI AMMA MEMMORIAL TEACHER EDUCATION COLLEGE ANALYSIS REPORT OF STAKE HOLDERS FEED BACK

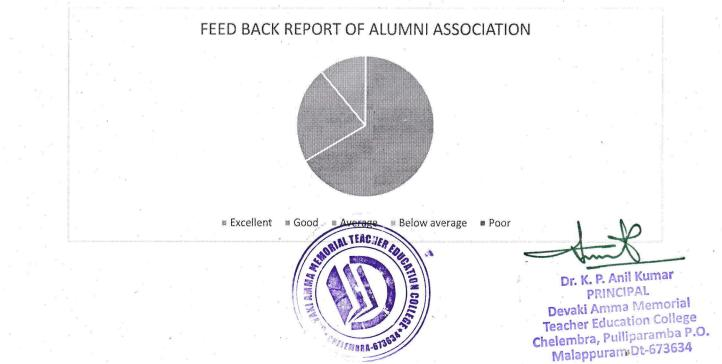
<u>PTA</u>

The feedback for PTA was collected by a questionnaire with 23 items in five point scale prepared and distributed among PTA members. 28 parents were responded. Out of this 55% were entered as outstanding and 45% were entered very good. However we are trying to reach the point of hundred percentage report as outstanding. The graphical representation given below



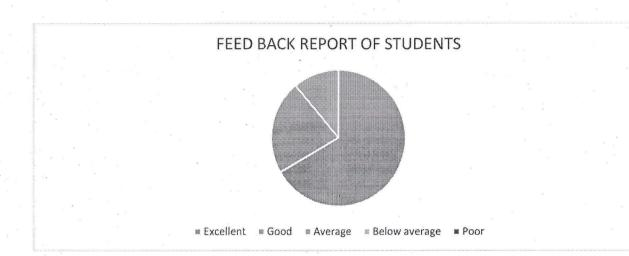
ALUMNI ASSOCIATION

The feedback for alumni association was collected by a questionnaire with 20 items in five point scale prepared and distributed among alumni members. 128 alumni members were responded. Out of this 64% were entered as strongly agree, 26% were entered agree and 10% were entered no opinion. However we are trying to reach the point of hundred percentage report as outstanding. The graphical representation given below



STUDENTS

The feedback for students was collected by a questionnaire with 21 items in five point scale prepared and distributed among students. 390 students were responded. Out of this 67% were entered as excellent, 28 % were entered good and 5% were average no opinion. However we are trying to reach the point of hundred percentage report as outstanding. The graphical representation given below



PRACTICE TEACHING

The feedback for practice teaching was collected by a questionnaire with 10 items in five point scale prepared and distributed among practice teaching school. 14 practice teaching schools were responded. Out of this 60% were entered as excellent, 20 % were entered good and 10% were average no opinion. However we are trying to reach the point of hundred percentage report as outstanding. The graphical representation given below

